

49 High Street, Hythe, Kent CT21 5AD



57 BLENHEIM ROAD, LITTLESTONE

£385,000 Freehold

In a much sought after, peaceful location, moments from the beach, this substantial detached bungalow offers spacious accommodation comprising a generous sitting room, well equipped kitchen/dining room, three bedrooms and a shower room. There is a secluded garden to the rear, ample parking and a garage. EPC C.



57 Blenheim Road Littlestone, New Romney TN28 8PP

Entrance Hall, Sitting Room, Kitchen/Dining Room, Three Bedrooms, Shower Room, Gardens to Front and Rear, Garage, Parking

DESCRIPTION

In a much sought after location, this detached bungalow occupies a generous plot and enjoys light and airy, attractively presented accommodation which is of particularly comfortable proportions. This includes a welcoming entrance hall leading to the generous sitting room and well equipped kitchen dining room which both overlook the rear garden. There are three very comfortable bedrooms and a shower room.

To the front of the bungalow is a low maintenance garden and ample parking before the detached garage. To the rear of the bungalow the secluded and manageable garden incorporates a decked terrace and expanse of lawn.

SITUATION

This detached bungalow is situated in a most sought after residential location, close to the unspoilt seafront with its long stretches of shingle beach and beautiful views around the bay. Littlestone Championship and Warren Golf Courses are both nearby.

Nearby New Romney (approximately 1.2 miles distant) offers a comprehensive range of amenities including a busy High Street with a diverse range of shops and restaurants and public houses, a Sainsbury supermarket, primary school and The Marsh Academy incorporating the Marsh Leisure Centre.

Hythe (approximately 10 miles distant) and Ashford (approximately 14 miles distant) each offer a wider choice of amenities including Ashford International Passenger Station from where fast and frequent services to the continent can be joined as can the high speed link to London, St Pancras with journey times of approximately 40 minutes.

The accommodation comprises:

ENTRANCE HALL

Entered via a double glazed door with obscure double glazed window to side, access to loft space, generous built-in cupboard concealed by sliding doors, access to storage cupboard, wood effect flooring, coved ceiling, radiator.

SITTING ROOM

Double glazed window overlooking the rear garden, double glaze high-level window to side, coved ceiling, skirting radiator.

KITCHEN/DINING ROOM

Well fitted with a range of base cupboards and drawer units, worksurface inset with stainless steel sink and drainer unit with mixer tap, four burner gas hob with extractor hood above, coordinating wall cupboards, integrated double oven, tiled splashback, wall mounted Worcester gas boiler, space for freestanding fridge freezer, double glazed window overlooking the rear garden, double glazed window to side, double glazed door giving access to the side of the property, coved ceiling, wood effect flooring, radiator.





BEDROOM 1

Fitted wardrobe cupboards, double glazed window to side, coved ceiling, radiator.

BEDROOM 2

Double glazed window to front, coved ceiling, radiator.

BEDROOM 3

Double glazed window to side, coved ceiling, radiator.

SHOWER ROOM

Twin size shower enclosure with electric shower, close coupled WC, wash basin with vanity drawers below, obscure double glazed window to side, tiled walls, coved ceiling, heated ladder rack towel rail.

OUTSIDE

Front garden

The property is approached via a driveway which provides parking for two vehicles and access to the garage. To the side of the driveway the garden is mainly topped in stone for ease of maintenance and planted with a variety of shrubs including roses and camelia. A timber gate gives access to the rear garden:-

Rear garden

The garden to the rear is well enclosed by close boarded timber panelled fencing, mainly laid to lawn with a raised decked terrace, the ideal environment to relax and dine alfresco.

GARAGE

Electric door to front, power and light, fitted workbench.

EPC Rating Band C

COUNCIL TAX


Band D approx. £2369.79 (2024/25) Folkestone & Hythe District Council.


VIEWING

Strictly by appointment with LAWRENCE & CO, 01303 266022.



Lawrence & Co for itself and as agent for the vendor or lessor (as appropriate) gives notice that: 1 These particulars are only a general outline for the guidance of intending purchasers or lessees and do not constitute in whole or in part an offer or a Contract. 2 Reasonable endeavours have been made to ensure that the information given in these particulars is materially correct but any intending purchaser or lessee should satisfy themselves by inspection, searches, enquiries and survey as to the correctness of each statement. 3 All statements in these particulars are made without responsibility on the part of Lawrence & Co or the vendor or lessor. 4 No statement in these particulars is to be relied upon as a statement or representation of fact. 5 Neither Lawrence & Co nor anyone in its employment or acting on its behalf has authority to make any representation or warranty in relation to this property. 6 Nothing in these particulars shall be deemed to be a statement that the property is in good repair or condition or otherwise nor that any services or facilities are in good working order. 7 Photographs may show only certain parts and aspects of the property at the time when the photographs were taken and you should rely upon actual inspection. 8 No assumption should be made in respect of parts of the property not shown in photographs. 9 Any areas, measurements or distances are only approximate. 10 Any reference to alterations or use is not intended to be a statement that any necessary planning, building regulation, listed building or any other consent has been obtained. 11 Amounts quoted are exclusive of VAT if applicable. 12 Whilst reasonable endeavours have been made to ensure the accuracy of any floor plan contained in these particulars, all measurements and areas are approximate and no responsibility is taken for any error, omission or mis-statement. This plan is for illustrative purposes only and should be used as such by any prospective purchaser. 12a Any mapping contained within these particulars is for illustrative purposes only and should be used as such by any prospective purchaser. No responsibility is taken for any error, omission or misstatement.

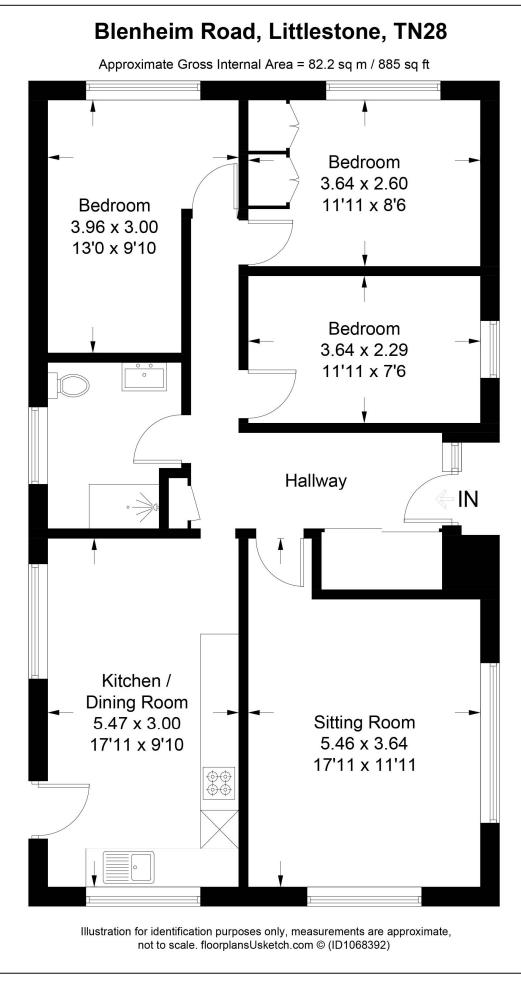












Find details of all our properties at rightmove.co.uk The UK's number one property website







49 High Street, Hythe, Kent CT21 5AD Tel: 01303 266022 <u>www.lawrenceandco.co.uk</u> <u>findahome@lawrenceandco.co.uk</u>