

49 High Street, Hythe, Kent CT21 5AD



10 HILLSIDE STREET, HYTHE

£289,950 Freehold No Onward Chain

An enchanting Grade II Listed period Hythe s sought after cottage in conservation area on the picturesque hillside, moments from the lower comfortable High Street. The accommodation exudes charm and comprises character and two reception rooms, kitchen, bedroom and shower room. Courtyard garden.



www.lawrenceandco.co.uk

Tel: 01303 266022

10 Hillside Street, Hythe CT21 5EJ

Entrance Hall, Dining Room leading to Sitting Room, Kitchen, Bedroom with Walk-In Wardrobe, Shower Room, Pretty Courtyard Garden

DESCRIPTION

This enchanting Grade II listed cottage is nestled on Hythe s picturesque hillside from where it enjoys some lovely southerly views over the town and of the sea.

The charming interior exudes charm and character throughout with a wealth of original features. The accommodation is of comfortable proportions and comprises a welcoming entrance hall leading to the well fitted kitchen and to the dining room beyond which is the sitting room, the sitting room benefitting from a cosy wood burning stove. On the first floor the bedroom, which enjoys views to the sea, also boasts a walk-in wardrobe. There is also a shower room.

The courtyard garden to the rear of the house is delightfully secluded, enjoys side access to Hillside Street and provides a delightful environment for alfresco dining and relaxation.

SITUATION

Hillside Street is situated within the desirable Conservation Area of the town, two roads back from the bustling High Street, with its range of interesting shops, boutiques, restaurants and cafes, together with 4 supermarkets (including Waitrose, Sainsburys and Aldi), doctors surgeries, etc.

The attractive, unspoilt seafront and picturesque Royal Military Canal are a short walk away together with a variety of sports and leisure facilities, including 2 golf courses, swimming pool, cricket, squash, bowls and lawn tennis clubs together with the Hotel Imperial Leisure Centre.

The area is fortunate in having particularly good communications with a main line railway station in Saltwood (Sandling 2 miles) and access to the M20 (Junction 11 4 miles). The High Speed Link rail service to Stratford and St Pancras is available from Folkestone West (5 miles) and Ashford International (10 miles), with journey times of 53 and 37 minutes respectively. The Channel Tunnel Terminal is just over 3 miles away and the ferry port of Dover 12 miles away. (All distances are approximate).

The accommodation comprises:

ENTRANCE HALL

Entered via a timber panelled and glazed door, timber effect flooring, staircase to first floor with polished timber, moulded handrail, block and turned banister rails and terminating in a square newel post, wall light point, tongue and groove panelled ceiling, radiator, doors to kitchen and:

DINING ROOM

Engineered oak flooring, attractive painted fireplace surround encompassing a woodburning stove (non operational), dado rail, coved ceiling, wall light points, secondary glazed sash window to front enjoying views over Hythe and of the sea, period cast iron column radiator, door to:















SITTING ROOM

Engineered oak flooring, attractive painted timber fireplace surround encompassing a wood-burning stove, dado rail, secondary glazed sash window to front, window to rear fitted with plantation-style folding shutter, panelled and glazed door to rear, cast-iron period column radiator.

KITCHEN

Well fitted with a range of base cupboard and drawer units, incorporating integrated oven and integrated fridge with icebox, square-edged woodblock worktops, inset four-burner halogen with hob and undermounted with deep ceramic butler's sink with mixer tap, tiled splashbacks, coordinating wall cupboards and shelving with stainless steel and illuminated extractor hood above the hob, secondary glazed window and panelled and glazed door opening to and overlooking the courtyard garden, timber effect flooring.

FIRST FLOOR LANDING

Doors to shower room and:

BEDROOM

Attractive painted fireplace surround, currently sealed, pair of wall light points, sash window to front, enjoying views over Hythe and of the sea, radiator, cleverly disguised by a mirrored door is a **deep walk-in wardrobe cupboard** equipped with shelving and hanging rails.

SHOWER ROOM

Twin-sized tiled shower enclosure fitted with thermostatically controlled shower, low-level WC, pedestal wash basin with mixer tap, tiled floor, walls tongue and groove panelled to half-height, coved ceiling, extractor fan, heated ladder rack towel rail, window to side overlooking the garden.

REAR GARDEN

The charming courtyard garden to the rear of the property is encompassed by ragstone walls and is paved for ease of maintenance providing a pleasant environment for alfresco dining and entertaining, there is a raised bed at the back of the garden and adjoining the property is a timber framed log store, side access can be gained to hillside street.

EPC Rating - EXEMPT


COUNCIL TAX


Band B approx. £1,873.76 (2025/26) Folkestone & Hythe District Council.

VIEWING

Strictly by appointment with **LAWRENCE & CO, 01303 266022.**

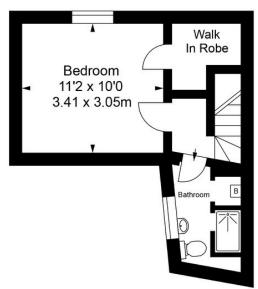
Lawrence & Co for itself and as agent for the vendor or lessor (as appropriate) gives notice that: 1 These particulars are only a general outline for the guidance of intending purchasers or lessees and do not constitute in whole or in part an offer or a Contract. 2 Reasonable endeavours have been made to ensure that the information given in these particulars is materially correct but any intending purchaser or lessee should satisfy themselves by inspection, searches, enquiries and survey as to the correctness of each statement. 3 All statements in these particulars are made without responsibility on the part of Lawrence & Co or the vendor or lessor. 4 No statement in these particulars is to be relied upon as a statement or representation of fact. 5 Neither Lawrence & Co nor anyone in its employment or acting on its behalf has authority to make any representation or warranty in relation to this property. 6 Nothing in these particulars shall be deemed to be a statement that the property is in good repair or condition or otherwise nor that any services or facilities are in good working order. 7 Photographs may show only certain parts and aspects of the property at the time when the photographs were taken and you should rely upon actual inspection. 8 No assumption should be made in respect of parts of the property not shown in photographs. 9 Any areas, measurements or distances are only approximate. 10 Any reference to alterations or use is not intended to be a statement that any necessary planning, building regulation, listed building or any other consent has been obtained. 11 Amounts quoted are exclusive of VAT if applicable. 12 Whilst reasonable endeavours have been made to ensure the accuracy of any floor plan contained in these particulars, all measurements and areas are approximate and no responsibility is taken for any error, omission or mis-statement. This plan is for illustrative purposes only and should be used as such by any prospective purchaser. 12a Any mapping contained within these particulars is for illustrative purposes only and should be used as such by any prospective purchaser. No responsibility is taken for any error, omission or mis-statement.





10 Hillside Street, Hythe

Approximate Gross Internal Area :-Ground Floor :- 33.78 sq m / 364 sq ft First Floor :- 20.62 sq m / 222 sq ft Total :- 54.40 sq m / 586 sq ft



First Floor

s number one property website

