01303 212 025 🔇 lettings@motis-estates.com 😊 www.motis-estates.com 🙆 Suite 1-2, Motis Business Centre 📀 **Cheriton High Street**

Folkestone, CT19 4QJ







UNIT 1, THE REGENT CENTRE, FOLKESTONE

*** REDUCED *** Motis Estates are pleased to offer to rent a unit in Shearway Business Park, Folkestone with close connections to the Channel Tunnel and the Port of Dover. Incentives Available.

The Property Ombudsman

£1,000 per month



Moving with Motis





@MotisEstates

www.instagram.com/motisestates

OnThe Market.com

TDS rightmove Zoopla

Unit 1, The Regent Centre Folkestone CT19 4FL

Allocated Parking Spaces , Sectional Roller Shutter Loading Doors , Thriving Business Centre Location , , ,

Description

Motis Estates are pleased to offer this nearly new commercial unit located in The Regent Centre in Shearway Business Park in Cheriton. The units have been split into different spaces; including warehouse, offices and industrial - all of which have been built from steel portal frames, and feature low-level brick fascias and micro-rib cladding systems. The property is one of the largest on the estate as it benefits from being on the corner and is End Terrace.

Ground: 75 sq m (808 sq ft) Mezzanine: 37.8 sq m (407 sq ft) Total: 112.8 sq m (1215 sq ft)

The Regent Centre is located within a thriving business centre in Cheriton, which comprises of 7 units in a landscaped setting situated in Shearway Business Park, just off Junction 13 on the M20. The Channel Tunnel is located just 5 minutes away, with close connections to both Folkestone and Dover, trains can reach London in under an hour.

The property is constructed of a steel frame with blockwork party wall and brick to the lower front and side elevations with mini-rib sheet metal to upper elevations under a mono-pitched metal sheet clad roof with translucent roof panels. The unit is accessed via manually operated roller shutter door with a width of 2.9m and has a powder-coated aluminium double glazed personnel door along with a double glazed window to the front elevation at first floor level.

There is a fitted disabled access toilet to the rear along with a stainless steel sink and drainer with cupboard underneath. There is the added benefit of a kitchen and w.c facilities on the ground floor. There is a steel frame and timber decked mezzanine floor to the rear of the unit accessed via a metal staircase, the height to the mezzanine from the warehouse area is 2.6m


Externally there is a tarmacadam surfaced estate toad with 2 allocated car-parking spaces and circulation area with communal bin store.


To Rent for £12,000 per annum plus VAT on a FRI lease. Deposit and Service Charge payable. Incentives Available.


A full EPC recommendation report and certificate are available upon request. The EPC is B (48)

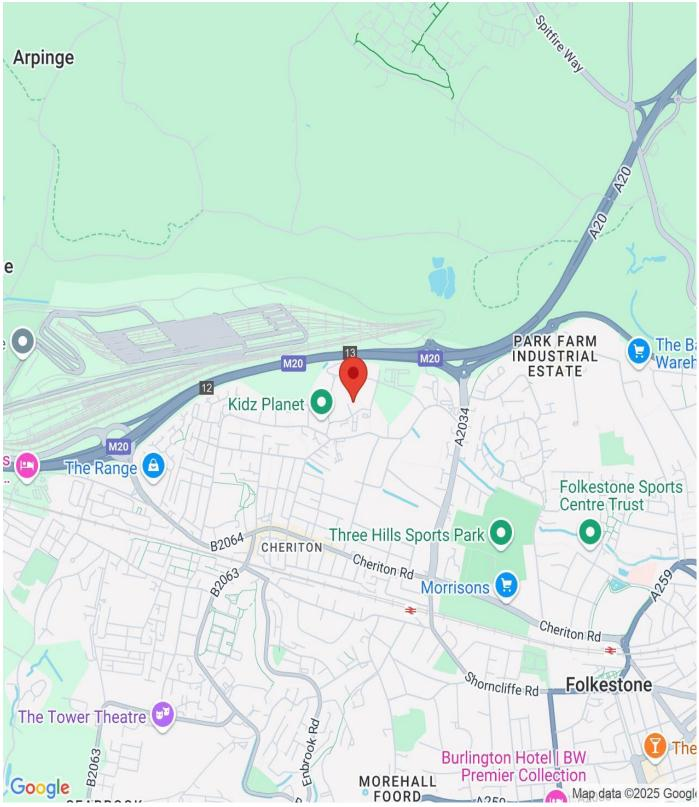
Each party to be responsible for their own legal costs.

For further information, please contact Motis Estates Commercial Chartered Surveyors on 01303 212020. VACANT POSSESSION UPON COMPLETION SUBJECT TO CONTRACT This firm operates a Complaints Handling Procedure, details of which are available upon request IMPORTANT NOTICE FROM MOTIS ESTATES Descriptions of the property are subjective and are used in good faith as an opinion and NOT as a statement of fact. Please make further specific enquires to ensure that our descriptions are likely to match any expectations you may have of the property. We have not tested any services, systems or appliances at this property. We strongly recommend that all the information we provide be verified by you on inspection, and by your Surveyor and Conveyancer.









IMPORTANT NOTICE

Descriptions of the property are subjective and are used in good faith as an opinion and NOT as a statement of fact. Please make further specific enquires to ensure that our descriptions are likely to match any expectations you may have of the property. We have not tested any services, systems or appliances at this property. We strongly recommend that all the information we provide be verified by you on inspection, and by your Surveyor and Conveyancer.